

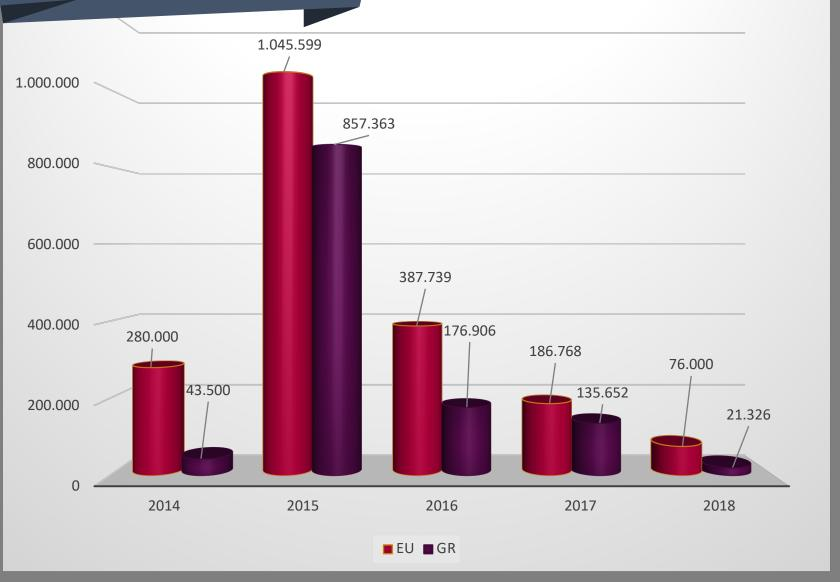
STRATEGIC PLANNING AND MANAGING
OF MIGRATORY FLOWS:
PRIORITIZING MEASURES, PROGRAMS & ACTIONS

AGIS TERZIDIS

ADVISOR MINISTER OF HEALTH
GREEK MINISTRY OF HEALTH







REFUGEES PRESENT IN GREECE

FACTS & FIGURES

36.000appr.

16.812

19.000appr.

59.000+



Camps - Overall



Mainland



Islands



21.391



20.041



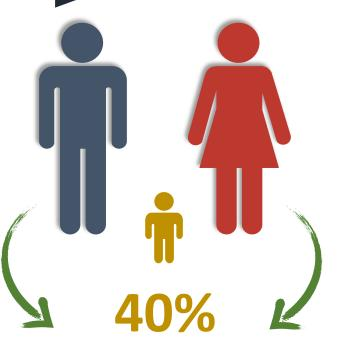
1.350

Islands





61%



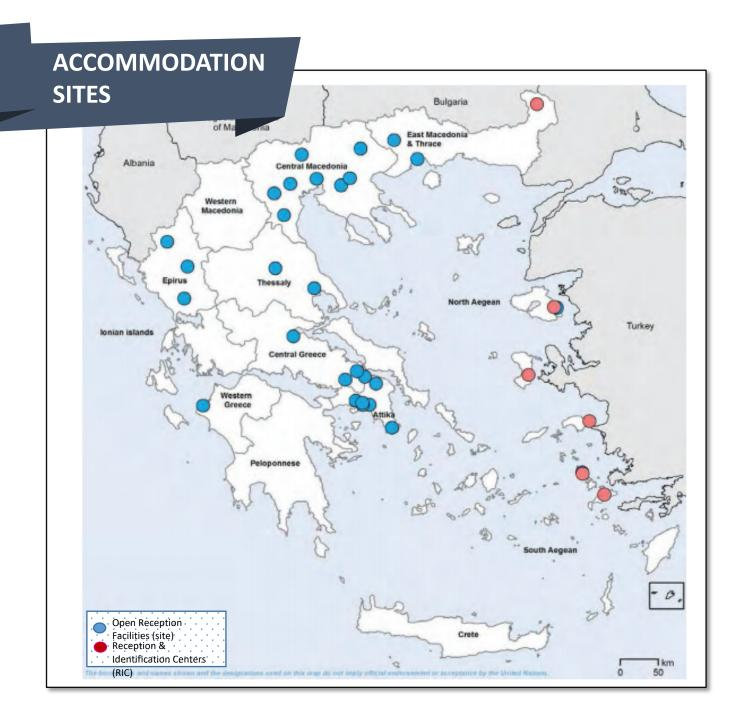
39%

UASC* 4.432

*as of Sept. 19th2018 Source: UNHCR, EC



MAIN POINTS OF ENTRY



REFUGEE ARRIVALS in GREECE in 2018

35.346+

23.180

12.166*

84

Overall



Sea Borders



Land Borders



avg daily sea arrivals since 21/3/2016



as of Sept. 19th 2018 Data n/a for Sept. 2018 Source: EC

FACTS & FIGURES

RESETTLEMENT – RELOCATION – RETURNS

32.727

22.005

1.725

2.992

Transfers
Greek Mainland
since 1/6/2016



Resettlement since 04/04/2016



Returns EU-TU Statement since 21/3/2016



Assisted Voluntary Returns



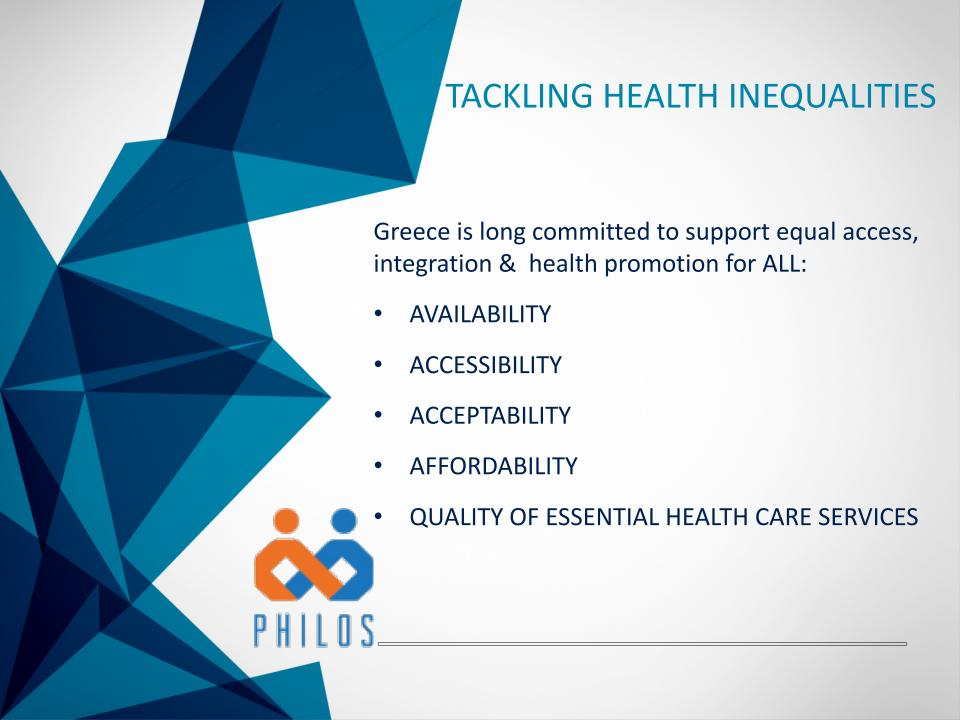
57.750

Asylum Applications



as of Sept. 19th 2018 Source: IOM, E.C.

FACTS & FIGURES





Re-HEALTH PROGRAMME



An action co-funded by the European Union (EU), implemented by the International Organization for Migration (IOM) — Migration Health Division, with the aim to support EU Member States in improving healthcare provision for migrants and integrating them into national healthcare systems.

